


# MS9710C

Optical Spectrum Analyzer 600 to 1750 nm



## **Compact High Performance**

- Wavelength accuracy of ±20 pm (WDM-band)
- Dynamic range of 42 dB (0.2 nm from peak wavelength), 70 dB (1 nm from peak wavelength)
- Resolution (FWHM) of 0.05 nm max.
- WDM measurement of wavelength, level, and SNR for up to 300 channels
- -90 dBm optical reception sensitivity

The MS9710C is a diffraction-grating spectrum analyzer for analyzing optical spectra in the 600 to 1750 nm wavelength band. In addition to uses such as measurement of LD and LED spectra, it has functions for measuring the transmission characteristics of passive elements such as optical isolators, as well as NF/Gain of optical fiber amplifier systems.

In addition to its basic features, the superior stability and reliability of the diffraction grating (patent pending) offer the severe level and wavelength specifications particularly in the WDM band.

This analyzer has the dynamic range, reception sensitivity and sweep speed requested by users, backed by Anritsu's high-level technology. The high sensitivity meets the exacting demands placed on today's measuring instruments. In particular, the excellent wavelength and level specifications fully meet the dense WDM requirements (1520 to 1620 nm).

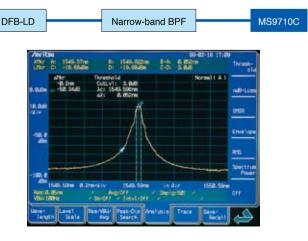
The MS9710C Optical Spectrum Analyzer is the successor to the popular MS9710B but with improved functions and higher performance. The specifications have been upgraded for the important 1.55  $\mu$ m band for WDM communications and have also been optimised to include the new requirements for the L-band (1570 to 1620 nm) use. In addition to the high reliability and excellent basic performance, this analyzer has a full range of application functions to support accurate measurement in the fastest possible time.

#### 70 dB dynamic range

The dynamic range at 0.2 nm from the peak wavelength is better than 42 dB and is a high 58 dB min. at 0.4 nm from the peak, permitting high-accuracy measurement of DWDM systems with a 50 GHz (0.4 nm) channel spacing. The analyzer demonstrates its excellence in SNR measurement of WDM light sources, as well as in evaluation of narrow-band optical band pass filters.

| Distance from peak wavelength | 0.2 nm                | 0.4 nm | 1 nm  |
|-------------------------------|-----------------------|--------|-------|
| Normal dynamic range mode     | 42 dB (45 dB typical) | 58 dB  | 62 dB |
| High dynamic range mode       | 42 dB (45 dB typical) | 60 dB  | 70 dB |

High-dynamic range measurement example with DFB-LD spectrum passed via narrow-band Band-Pass Filter (BPF).



#### -90 dBm guaranteed optical reception sensitivity

The MS9710C has achieved an improved S/N over a wide range by countering the effects of noise and stray light. The RMS noise level at wavelengths from 1250 to 1600 nm is –90 dBm max. The screen display below is the waveform obtained when measuring a 1550 nm DFB-LD optical source with a power level of –85 dBm; only 25 seconds are required for one sweep.

The S/N ratio can be improved using sweep averaging.



Waveform after 10 averages

#### **Relying on WDM transmission**

As a result of the need for increased transmission capacity, R&D into large-capacity transmission techniques is becoming more active and Wavelength Division Multiplexing (WDM) is now in use. This WDM transmission technology requires quantitative measurement of the signal quality and wavelength transmission characteristics of each channel.

Measuring instruments for this purpose require highly accurate wavelength and level measurements. Furthermore, accurate measurement of fiber-amplifier NF requires extremely good polarization dependant loss characteristics and level linearity specifications.

The MS9710C design achieves excellent wavelength and level specifications for this purpose in the 1520 to 1620 nm wavelength band and also in the extended band (L-band) to 1620 nm. In particular, the wavelength accuracy can be calibrated automatically using an optional internal reference wavelength light source; the post-calibration accuracy is better than ±20 pm.

#### **Specifications for WDM application**

| Mainframe,<br>Option    | MS9710C                                                | With Option 15*2                            |  |
|-------------------------|--------------------------------------------------------|---------------------------------------------|--|
| Wavelength accuracy*1   | ±20 pm (1530 to 1570 nm)<br>±50 pm (1520 to 1600 nm)   | ±20 pm (1520 to 1620 nm)                    |  |
| Wavelength resolution   | 50 pm (FWHM of internal optical BPF)                   |                                             |  |
| Resolution accuracy     | ≤±3 % (1530 to 1570 nm, resolution: 0.2 nm)            | ≤±3 % (1520 to 1620 nm, resolution: 0.2 nm) |  |
| Level flatness          | ±0.1 dB (1530 to 1570 nm)<br>±0.3 dB (1520 to 1620 nm) | ±0.1 dB (1520 to 1620 nm)                   |  |
| to wavelength           | Resolution: 0.5 nm, ATT: off                           |                                             |  |
| Polarization dependency | ±0.05 dB (1550/1600 nm)                                |                                             |  |
|                         | ±0.05 dB (1550 nm)                                     | ±0.05 dB (1550/1600 nm)                     |  |
| Level linearity         | -50 to 0 dBm (ATT: off)<br>-30 to +20 dBm (ATT: on)    |                                             |  |

<sup>\*1:</sup> After calibration with optical reference wavelength light sourceS

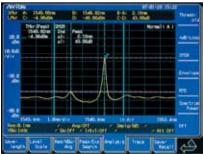
#### **Full function lineup**

In addition to its excellent basic functions, the MS9710C comes with a full lineup of other useful functions summarized in the following table.

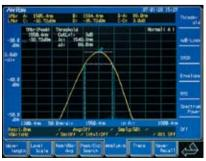
| Device analysis                      | For analyzing and evaluating waveforms of optical devices (DFB-LDs, FP-LDs, LEDs)                                                                                          |
|--------------------------------------|----------------------------------------------------------------------------------------------------------------------------------------------------------------------------|
| Waveform analysis                    | For waveform analysis by RMS and threshold methods; SMSR, half-width evaluation, WDM waveform analysis                                                                     |
| Application measurement              | EDFA NF and gain measurement, polarization mode dispersion measurement (See 'applications' section.)                                                                       |
| Modulation, pulsed light measurement | Max. frequency range (VBW) = 1 MHz (See 'applications' section.)                                                                                                           |
| Markers                              | Multimarkers: Marker function for max. 300 points (See 'applications' section.) Zone markers: For waveform analysis within zone Peak/dip search:Searches for a peak or dip |
| Power monitor                        | Also functions an optical power meter                                                                                                                                      |
| Vacuum wavelength display            | Converts displayed wavelength to value in vacuum                                                                                                                           |
| External interfaces                  | GPIB, RS-232C, VGA monitor output                                                                                                                                          |



DFB-LD waveform analysis



Waveform analysis using zone marker



Half-width measurement by threshold method

<sup>\*2:</sup> L-band enhancement

#### Easy-to-read color TFT-LCD Inritsu■MS9710C optical Spectrum Analyzer /inritsu 99-06-30 14:02 --- SNR S. Leve1.....30dB (-26, 43dBm) Peak Count. 4.25dB Dip Prmtr...Average v1(dBm) SNR L∕R No. W Gain Val... Δλ (nm) .. W1 (nm) Lv1 (dBm) No. W1 (nm) LV1 (dBm) 1554.17 1554.95 0.41 1550.98 -0.04 44.18 A 5 1551.76 1552.54 2 -Ø. 68 43.16 A 67 2.99 3.05 0.63 43.9 AA 1555.79 45.36 4 1553.35 -0.04 42.97 8 1556.6 Normal (A) 3.6dBm 5. ØdB /div -21.4 dBm Printer -Copy Thermal -46.4 printer built-in 1550.46nm 1.0nm/div 1555. 46nm 1560.46nm in Air The MS9710C screen Feed Res: 0. 05nm Avg:Off Smplg: 1001 display can be hard-VBW: 1 kHz / Sm:Off / Intvl:Off / Att Off copied at high speed the internal printer, as well Measure Condi-Graph Appli-Title Cal **Others** as output to an external cation Mode tion printer via the GPIB. F6 0 3.5 inch internal FDD In addition to saving and recalling measurement data, Pictures actual size etc., waveforms saved to floppy disk can be easily and directly read by a personal computer. NEGATI MEASUREMENT OF EDPA The PC screen shown on the right is displaying an · 描述: image of the MS9710C screen saved to floppy disk. 17775 Screen images can be saved to FD media and output as Windows® bitmap-format files. In addition, since hount is street the data can be output in text-file format, it can be

Di

manipulated easily using spreadsheet software.



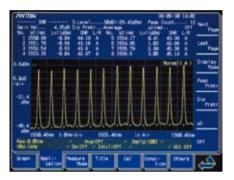
Option is installed.

## **Applications for Every Need**

#### Spectrum analysis for WDM communication systems

The wavelength, level, and SNR of up to 300 WDM channels can be analyzed.

A new noise level left/right average function (shown below) has been added to SNR measurement. In addition, the noise level is normalized to a per nm figure. Accurate SNR measurement can be achieved due to the high resolution accuracy of the MS9710C.



The measurement results described above can be switched to a table display that can be saved and recalled in text format. Both the wavelength and frequency are shown in the table.



#### Polarization mode dispersion

An important factor determining the upper limit of the transmission bit rate is the polarization mode dispersion (PMD). PMD is measured in the time and wavelength domains. The MS9710C can be used in the fixed analyzer method to perform simple and automated measurement in the wavelength domain and immediately computes the PMD by processing data from the measured waveform. The wavelength difference  $(\lambda^2-\lambda^1)$  between the peak wavelength  $(\lambda^1)$  and the wavelength of the Nth peak  $(\lambda^2)$  are read directly and the PMD is calculated from the following equation.

$$PMD = K \frac{N - 1}{C} \times \frac{\lambda^{1} \times \lambda^{2}}{\Delta \lambda}$$

where: K is the mode coupling factor and C is the speed of light (m/s).

It is possible to measure the PMD (Polarization Mode Dispersion)



PRM: Polarization rotation module

The diagram below shows PMD measurement of a 1 m PANDA fiber.

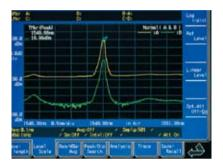
#### NF measurement of fiber amplifier (EDFA)

NF measurement by the optical method using an optical spectrum analyzer measures the light input to and output from the EDFA. NF is determined by the beat noise between the optical signal and the Amplified Spontaneous Emission (ASE) from the EDFA as well as by the beat noise between the ASE. Since the MS9710C measures the ASE level with very high accuracy, three methods can be used to measure NF: 1. Pulse measurement (JIS: under discussion), 2. Level calibration using fitting, and 3. Polarization nulling. Moreover, measurement can be performed with the required dynamic range, level linearity and polarization dependency.



#### Built-in attenuator for high-power optical sources

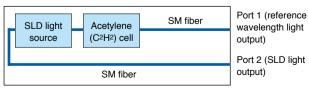
When the built-in attenuator is switched 'ON', optical inputs of up to +23 dB can be measured. And since the attenuation is automatically corrected internally, there is no need for the user to re-calibrate the measurement. The screen display below shows the measurement of a +20 dBm optical spectrum amplified by an EDFA.



#### Convenient light source option, including reference wavelength light source for better accuracy

Any one of the Wavelength reference & SLD light source (Option 13), SLD light source (Option 14), Wavelength reference light source (Option 05), and White light source (Option 02) can be installed in the MS9710C.

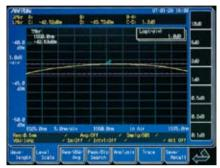
The block diagram of the SLD light source & Reference wavelength light source option is shown below. This option has two separate output ports: Port 1 for wavelength calibration, and the Port 2 for measuring transmission characteristics. When the MS9710C is calibrated automatically by inputting the reference wavelength light source, post-calibration wavelength accuracy in the 1520 to 1620 nm range is better than ±20 pm (Option 15). This is very useful in precision absolute measurement of the wavelengths of light sources used in WDM systems.



Block diagram of SLD light source & reference wavelength light

The following diagram shows the spectrum of the SLD light source output from Port 2.

When this light source is used instead of the earlier white light source for measurement of the wavelength transmission characteristics of optical receiver elements, it is possible to achieve a 20 dB wider dynamic range.



Spectrum of SLD light

The following figure is a measurement example of the transmission characteristics an optical band pass filter using the SLD light source.



Measurement of optical band pass filter

If this dynamic range is not required, a lower-cost white light source can be installed instead. The following figure shows the spectrum of the white light source using SM fiber (for GI fiber, refer to the specifications of Option 02).



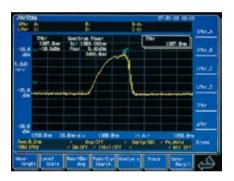
Spectrum of white light source

Note: The optical input section of the MS9710C is designed for connecting signal mode fibers. There is the MS9780A Optical Spectrum Analyzer which have the optical input section designed for connecting multimode fibers (62.5/125  $\mu$ m).

### Measurement of modulated and pulsed light

The synchronization signal for the modulated/pulsed light being measured is input to the external trigger connector on the rear panel. With this analyzer, the data can be controlled by this sync signal. As a result, the spectrum of the modulated or pulsed light can be measured accurately without data loss. The waveform in the diagram below shows measurement of an optical pulse (OTDR light source) with a pulse width of 1  $\mu$ s and a duty of 1%.

For accurate spectrum measurement, the VBW must be set to a wider bandwidth than the modulation frequency of the measured light. The maximum settable VBW in the MS9710C is 1 MHz. (Refer to the specifications for the relationship between VBW, received light sensitivity and sweep time.)



### **VGA** output connector

A VGA output connector is provided on the rear panel of the MS9710C for displaying the measurement screen on an external monitor.



## **Specifications**

| Main fr                                                                                  | ame, option                                                                                                                                                                                              | MS9710C                                                                                                                                                                                                                                                                                                                                                                                                                                                                                                                                                                                                                                                                                                                                                                                                                                                | With Option 15 (L-band enhancement)                                                                                                         |  |  |  |
|------------------------------------------------------------------------------------------|----------------------------------------------------------------------------------------------------------------------------------------------------------------------------------------------------------|--------------------------------------------------------------------------------------------------------------------------------------------------------------------------------------------------------------------------------------------------------------------------------------------------------------------------------------------------------------------------------------------------------------------------------------------------------------------------------------------------------------------------------------------------------------------------------------------------------------------------------------------------------------------------------------------------------------------------------------------------------------------------------------------------------------------------------------------------------|---------------------------------------------------------------------------------------------------------------------------------------------|--|--|--|
|                                                                                          |                                                                                                                                                                                                          | 10/125 μm SM fiber (ITU-T G.652)                                                                                                                                                                                                                                                                                                                                                                                                                                                                                                                                                                                                                                                                                                                                                                                                                       | That option to (2 band officiality)                                                                                                         |  |  |  |
| Optical connector*1                                                                      |                                                                                                                                                                                                          | User replaceable (FC, SC, ST, DIN, HMS-10/A), factory option (E2000, FC-APC, SC-APC, HRL-10)                                                                                                                                                                                                                                                                                                                                                                                                                                                                                                                                                                                                                                                                                                                                                           |                                                                                                                                             |  |  |  |
|                                                                                          | Measurement range                                                                                                                                                                                        | 600 to 1750 nm                                                                                                                                                                                                                                                                                                                                                                                                                                                                                                                                                                                                                                                                                                                                                                                                                                         | ,                                                                                                                                           |  |  |  |
|                                                                                          | Accuracy                                                                                                                                                                                                 | ±20 pm (1530 to 1570 nm)*2, ±50 pm (1520 to 1600 nm)*2                                                                                                                                                                                                                                                                                                                                                                                                                                                                                                                                                                                                                                                                                                                                                                                                 | ±20 pm (1520 to 1620 nm)*2                                                                                                                  |  |  |  |
|                                                                                          | Accuracy                                                                                                                                                                                                 | ±200 pm (1530 to 1570 nm)*3, ±300 pm (600 to 1750 nm)*3                                                                                                                                                                                                                                                                                                                                                                                                                                                                                                                                                                                                                                                                                                                                                                                                |                                                                                                                                             |  |  |  |
|                                                                                          | Stabitity                                                                                                                                                                                                | ±5 pm                                                                                                                                                                                                                                                                                                                                                                                                                                                                                                                                                                                                                                                                                                                                                                                                                                                  |                                                                                                                                             |  |  |  |
|                                                                                          | Linearity                                                                                                                                                                                                | ±20 pm (1530 to 1570 nm)                                                                                                                                                                                                                                                                                                                                                                                                                                                                                                                                                                                                                                                                                                                                                                                                                               |                                                                                                                                             |  |  |  |
|                                                                                          | Resolution                                                                                                                                                                                               | 0.05, 0.07, 0.1, 0.2, 0.5, 1.0 nm (RBW: 3 dB optical filter; transmis                                                                                                                                                                                                                                                                                                                                                                                                                                                                                                                                                                                                                                                                                                                                                                                  | sion bandwidth)                                                                                                                             |  |  |  |
| Wave-                                                                                    | Read resolution                                                                                                                                                                                          | 5 pm                                                                                                                                                                                                                                                                                                                                                                                                                                                                                                                                                                                                                                                                                                                                                                                                                                                   |                                                                                                                                             |  |  |  |
| length                                                                                   | Resolution*4                                                                                                                                                                                             | ≤±2.2 % (1530 to 1570 nm, resolution: 0.5 nm)<br>≤±3 % (1530 to 1570 nm, resolution: 0.2 nm)<br>≤±7 % (1530 to 1570 nm, resolution: 0.1 nm)<br>≤±4 % (1520 to 1530 nm, 1570 to 1620 nm, resolution: 0.5 nm)<br>≤±5 % (1520 to 1530 nm, 1570 to 1620 nm, resolution: 0.2 nm)<br>≤±10 % (1520 to 1530 nm, 1570 to 1620 nm, resolution: 0.1 nm)                                                                                                                                                                                                                                                                                                                                                                                                                                                                                                           | ≤±2.2 % (1520 to 1620 nm, resolution: 0.5 nm)<br>≤±3 % (1520 to 1620 nm, resolution: 0.2 nm)<br>≤±7 % (1520 to 1620 nm, resolution: 0.1 nm) |  |  |  |
|                                                                                          |                                                                                                                                                                                                          | ≤±7 % (600 to 1520 nm, 1620 to 1750 nm, resolution: 0.5 nm)<br>≤±15 % (600 to 1520 nm, 1620 to 1750 nm, resolution: 0.2 nm)<br>≤±30 % (600 to 1520 nm, 1620 to 1750 nm, resolution: 0.1 nm)                                                                                                                                                                                                                                                                                                                                                                                                                                                                                                                                                                                                                                                            |                                                                                                                                             |  |  |  |
| Measurement range                                                                        |                                                                                                                                                                                                          | -65 to +10 dBm (600 to 1000 nm, 0 to +30°C, optical ATT: off) -85 to +10 dBm (1000 to 1250 nm, 0 to +30°C, optical ATT: off) -90 to +10 dBm (1250 to 1600 nm, 0 to +30°C, optical ATT: off) -75 to +10 dBm (1600 to 1700 nm, 0 to +30°C, optical ATT: off) -55 to +10 dBm (1700 to 1750 nm, 0 to +30°C, optical ATT: off) -60 to +10 dBm (600 to 1000 nm, +30 to +50°C, optical ATT: off) -80 to +10 dBm (1000 to 1250 nm, +30 to +50°C, optical ATT: off) -85 to +10 dBm (1250 to 1600 nm, +30 to +50°C, optical ATT: off) -70 to +10 dBm (1600 to 1700 nm, +30 to +50°C, optical ATT: off) -50 to +10 dBm (1700 to 1750 nm, +30 to +50°C, optical ATT: off) -50 to +10 dBm (1100 to 1600 nm, 0 to +50°C, optical ATT: off) -65 to +23 dBm (1100 to 1600 nm, 0 to +30°C, optical ATT: on) [Resolution: ≥0.07 nm, VBW: 10 Hz, sweep average: 10 times] |                                                                                                                                             |  |  |  |
|                                                                                          | Accuracy                                                                                                                                                                                                 | ±0.4 dB (1300/1550 nm, input: –23 dBm, resolution: ≥0.1 nm)                                                                                                                                                                                                                                                                                                                                                                                                                                                                                                                                                                                                                                                                                                                                                                                            |                                                                                                                                             |  |  |  |
|                                                                                          | Stability                                                                                                                                                                                                | ±0.02 dB (1 min, resolution: ≥0.1 nm, input: -23 dBm, no polarizat                                                                                                                                                                                                                                                                                                                                                                                                                                                                                                                                                                                                                                                                                                                                                                                     | tion fluctuation)                                                                                                                           |  |  |  |
|                                                                                          | Flatness                                                                                                                                                                                                 | ±0.1 dB (1530 to 1570 nm, resolution: 0.5 nm, optical ATT: off)<br>±0.3 dB (1520 to 1620 nm, resolution: 0.5 nm, optical ATT: off)                                                                                                                                                                                                                                                                                                                                                                                                                                                                                                                                                                                                                                                                                                                     | ±0.1 dB (1520 to 1620 nm, resolution: 0.5 nm, optical ATT: off)                                                                             |  |  |  |
|                                                                                          | Linearity                                                                                                                                                                                                | ±0.05 dB (1550 nm, -50 to 0 dBm, optical ATT: off)<br>±0.05 dB (1550 nm, -30 to +20 dBm, optical ATT: on)                                                                                                                                                                                                                                                                                                                                                                                                                                                                                                                                                                                                                                                                                                                                              | ±0.05 dB (1550/1600 nm, –50 to 0 dBm, optical ATT: off)<br>±0.05 dB (1550/1600 nm, –30 to +20 dBm, optical ATT: on)                         |  |  |  |
| Polariz                                                                                  | ation dependency                                                                                                                                                                                         | ±0.05 dB (1550/1600 nm), ±0.1 dB (1300 nm) *Setting resolution                                                                                                                                                                                                                                                                                                                                                                                                                                                                                                                                                                                                                                                                                                                                                                                         | n: ≥0.5 nm                                                                                                                                  |  |  |  |
|                                                                                          | nic range*5                                                                                                                                                                                              | High-dynamic range mode (20° to 30°C): 70 dB (1 nm from peak wavelength), 60 dB (0.4 nm from peak w Normal mode (20° to 30°C): 62 dB (1 nm from peak wavelength), 58 dB (0.4 nm from peak w ≥35 dB (1300/1550 nm)                                                                                                                                                                                                                                                                                                                                                                                                                                                                                                                                                                                                                                      |                                                                                                                                             |  |  |  |
|                                                                                          | Sweep width: 0, 0.2 to 1200 nm Sweep speed (typical)*6: 0.5 s (normal dynamic mode, sweep width: 500 nm, VBW: 10 kHz, center wavelength: 1200 nm, sweep start to stop, no of input, sampling point: 501) |                                                                                                                                                                                                                                                                                                                                                                                                                                                                                                                                                                                                                                                                                                                                                                                                                                                        |                                                                                                                                             |  |  |  |
| Display 6.4 inch, color TFT-LCD  A/B (3 troop) 2.5 inch EDD (for MS DOS) format)         |                                                                                                                                                                                                          | 6.4 inch, color TFT-LCD  A/B (2 trace), 3.5 inch FDD (for MS-DOS® format)                                                                                                                                                                                                                                                                                                                                                                                                                                                                                                                                                                                                                                                                                                                                                                              |                                                                                                                                             |  |  |  |
| Memory A/B (2 trace), 3.5 inch FDD (for MS-DOS® format)  Printer Internal (thermal type) |                                                                                                                                                                                                          |                                                                                                                                                                                                                                                                                                                                                                                                                                                                                                                                                                                                                                                                                                                                                                                                                                                        |                                                                                                                                             |  |  |  |
| Interface GPIB, RS-232C, VGA output                                                      |                                                                                                                                                                                                          |                                                                                                                                                                                                                                                                                                                                                                                                                                                                                                                                                                                                                                                                                                                                                                                                                                                        |                                                                                                                                             |  |  |  |
|                                                                                          | ting conditions                                                                                                                                                                                          | Operating temperature: 0° to +50°C (FDD: +5° to +50°C), storage Relative humidity: ≤90% (no condensation, FDD: 20 to 80%) Shock: 30 G, 11 ms pulse, half sine                                                                                                                                                                                                                                                                                                                                                                                                                                                                                                                                                                                                                                                                                          | temperature: -20° to +60°C,                                                                                                                 |  |  |  |
| Power 85 to 132 Vac/170 to 250 Vac, 47.5 to 63 Hz, 150 VA (                              |                                                                                                                                                                                                          | 85 to 132 Vac/170 to 250 Vac, 47.5 to 63 Hz, 150 VA (max.)                                                                                                                                                                                                                                                                                                                                                                                                                                                                                                                                                                                                                                                                                                                                                                                             |                                                                                                                                             |  |  |  |
|                                                                                          | sions and mass                                                                                                                                                                                           | 320 (W) x 177 (H) x 350 (D) mm, ≤16.5 kg                                                                                                                                                                                                                                                                                                                                                                                                                                                                                                                                                                                                                                                                                                                                                                                                               |                                                                                                                                             |  |  |  |
| EMC*                                                                                     | 7                                                                                                                                                                                                        | EN61326, EN61000-3-2                                                                                                                                                                                                                                                                                                                                                                                                                                                                                                                                                                                                                                                                                                                                                                                                                                   |                                                                                                                                             |  |  |  |
| LVD                                                                                      |                                                                                                                                                                                                          | EN61010-1                                                                                                                                                                                                                                                                                                                                                                                                                                                                                                                                                                                                                                                                                                                                                                                                                                              |                                                                                                                                             |  |  |  |

<sup>\*1:</sup> One of these connector is attached. Please specify when ordering.
\*2: After WI cal (ref) at wavelength reference optical light source (Option 05/13)
\*3: After WI cal (Ext) at DFB-LD and soon external optical light source

<sup>\*4:</sup> Actual screen resolution, 0° to 30°C

<sup>\*5:</sup> Setting resolution: 0.05 nm, wavelength: 1550 nm, optical attenuator: off

<sup>\*6:</sup> Typical value for reference; not guaranteed specification

<sup>\*7:</sup> Electromagnetic compatibility

#### White light source (Option 02)

| Optical output        | ≥–59 dBm/nm (multimode fiber input)*1 |
|-----------------------|---------------------------------------|
| Wavelength range      | 900 to 1600 nm                        |
| Operating temperature | 18° to 28°C                           |

<sup>\*1: -65</sup> dBm (typ) measured with MS9710C (at 1 nm wavelength resolution) which has single-mode fiber at the input.

#### Wavelength reference & SLD light source (Option 13)

| Wavelength range         | 1450 to 1650 nm                                                                                                           |
|--------------------------|---------------------------------------------------------------------------------------------------------------------------|
| Output level             | >-40 dBm/nm (1550 nm ±10 nm)<br>>-60 dBm/nm (1450 to 1650 nm)                                                             |
| Output level stability*1 | ±0.04 dB (MS9710C setting resolution: 1 nm, no polarization change, constant temperature, measured for 20 min at 1550 nm) |
| Spectrum half width      | >70 nm (typical: 90 nm)                                                                                                   |
| Optical connector        | User replaceable type<br>(FC, SC, ST, DIN, HMS-10/A)                                                                      |
| Operating temperature    | 0° to 40°C                                                                                                                |
| Wavelength reference     | 1530 nm band Acetylene                                                                                                    |

<sup>\*1:</sup> Measured after one hour warm-up

#### SLD light source (Option 14)

| Wavelength range         | 1450 to 1650 nm                                                                                                           |
|--------------------------|---------------------------------------------------------------------------------------------------------------------------|
| Output level             | >-40 dBm/nm (1550 nm ±10 nm)<br>>-60 dBm/nm (1450 to 1650 nm)                                                             |
| Output level stability*1 | ±0.04 dB (MS9710C setting resolution: 1 nm, no polarization change, constant temperature, measured for 20 min at 1550 nm) |
| Spectrum half width      | >70 nm (typical: 90 nm)                                                                                                   |
| Optical connector        | User replaceable type<br>(FC, SC, ST, DIN, HMS-10/A)                                                                      |
| Operating temperature    | 0° to 40°C                                                                                                                |

<sup>\*1:</sup> Measured after one hour warm-up

#### **Wavelength reference light source (Option 05)**

| Wavelength reference | 1530 nm band Acetylene     |
|----------------------|----------------------------|
| wavelength reference | 1930 Hill ballu Acetylelle |

#### VBW, sweep speed, minimum light reception sensitivity\*1

| VBW                                   | 10 Hz   | 100 Hz  | 1 kHz   | 10 kHz  | 100 kHz | 1 MHz   |
|---------------------------------------|---------|---------|---------|---------|---------|---------|
| Sweep speed (typ)                     | 30 s    | 5 s     | 0.5 s   | 0.5 s   | 0.5 s   | 0.5 s   |
| Minimum light reception sensitivity*2 | -90 dBm | -80 dBm | -70 dBm | -60 dBm | -50 dBm | -40 dBm |

<sup>\*1:</sup> Data for reference; not guaranteed specifications

Note: Warm-up the MS9710C for about 5 min. to ensure stable operation. The above specifications were obtained 2 hours after power-on.

<sup>\*2:</sup> RMS noise level (1250 to 1600 nm)

## **Ordering Information**

Please specify model/order number, name, and quantity when ordering.

| Model/Order No.  | Name                                               | <u> </u> |
|------------------|----------------------------------------------------|----------|
|                  | Main frame                                         |          |
| MS9710C          | Optical Spectrum Analyzer                          |          |
|                  |                                                    |          |
|                  | Standard accessories                               |          |
|                  | Optical connector adapter*1:                       | 1 pc     |
|                  | Power cord, 2.5 m:                                 | 1 pc     |
| Z0312            | Printer paper:                                     | 2 rolls  |
| W1579AE          | MS9710C operation manual:                          | 1 copy   |
| W1580AE          | Remote control operation manual:                   | 1 copy   |
| MX971003S        | LabVIEW® driver (RS-232C):                         | 1 pc     |
| MX971003G        | LabVIEW® driver (GPIB):                            | 1 pc     |
| B0329G           | Front cover:                                       | 1 pc     |
|                  |                                                    |          |
|                  | Options                                            |          |
| MS9710C-02       | White light source*2                               |          |
| MS9710C-05       | Wavelength reference light source*2                |          |
| MS9710C-13       | Wavelength reference & SLD light source*2          |          |
| MS9710C-14       | SLD light source*2                                 |          |
| MS9710C-15       | L-band enhancement                                 |          |
| MS9710C-25       | FC-APC connector*3                                 |          |
| MS9710C-26       | SC-APC connector*3                                 |          |
| MS9710C-27       | E2000 connector*3                                  |          |
| MS9710C-31       | EC (Radial) connector*3                            |          |
| MS9710C-37       | FC connector*4                                     |          |
| MS9710C-38       | ST connector*4                                     |          |
| MS9710C-39       | DIN connector*4                                    |          |
| MS9710C-40       | SC connector*4                                     |          |
| MS9710C-43       | HMS-10/A connector*4                               |          |
| MS9710C-47       | HRL-10 connector*3                                 |          |
|                  | Application posts                                  |          |
| J0654A           | Application parts RS-232C cable (9P-9P)            |          |
| J0654A<br>J0655A | RS-232C cable (9P-9P)                              |          |
| J0055A<br>J0007  | GPIB cable, 1 m                                    |          |
| J0617B           | Replaceable optical connector (FC)                 |          |
| J0618D           | Replaceable optical connector (ST)                 |          |
| J0618E           | Replaceable optical connector (DIN)                |          |
| J0618F           | Replaceable optical connector (HMS-10/A)           |          |
| J0619B           | Replaceable optical connector (SC)                 |          |
| J0635B           | FC-PC • FC-PC 2M-SM (FC-PC optical fiber cord, 2 m | . SM)    |
| Z0282            | Ferrule cleaner                                    | ,,       |
| Z0283            | Replacement reel for ferrule cleaner (for Z0282)   |          |
| Z0284            | Cleaner for optical adapter (stick type)           |          |
| B0330C           | Tilt stand                                         |          |

<sup>\*1:</sup> Specify the connector to be supplied as the standard connector when ordering the above options. If the connector is not specified, the FC connector (MS9710C-37) is supplied as standard.

Windows® is a registered trademark of Microsoft Corporation. LabVIEW® is a registered trademark of National Instruments.

<sup>\*2:</sup> Factory options; Two units cannot be installed simultaneously. Exchangeable-type optical connectors (FC, SC, ST, DIN, HMS-10/A) are supplied when specified at ordering. One conversion cord is supplied for connecting other optical connectors to the FC connector.

<sup>\*3:</sup> Factory option

<sup>\*4:</sup> User replaceable



#### **Anritsu Corporation**

5-1-1 Onna, Atsugi-shi, Kanagawa, 243-8555 Japan Phone: +81-46-223-1111 Fax: +81-46-296-1264

#### U.S.A.

Anritsu Company 1155 East Collins Blvd., Suite 100, Richardson, TX 75081, U.S.A. Toll Free: 1-800-267-4878 Phone: +1-972-644-1777 Fax: +1-972-671-1877

#### Canada

#### Anritsu Electronics Ltd.

700 Silver Seven Road, Suite 120, Kanata, Ontario K2V 1C3, Canada Phone: +1-613-591-2003 Fax: +1-613-591-1006

#### Anritsu Eletrônica Ltda.

Praca Amadeu Amaral, 27 - 1 Andar 01327-010-Paraiso-São Paulo-Brazil Phone: +55-11-3283-2511 Fax: +55-11-3288-6940

#### Mexico

Anritsu Company, S.A. de C.V.
Av. Ejército Nacional No. 579 Piso 9, Col. Granada
11520 México, D.F., México
Phone: +52-55-1101-2370 Fax: +52-55-5254-3147

#### U.K.

#### Anritsu EMEA Ltd.

200 Capability Green, Luton, Bedfordshire, LU1 3LU, U.K. Phone: +44-1582-433200 Fax: +44-1582-731303

### France

#### Anritsu S.A.

16/18 avenue du Québec-SILIC 720 91961 COURTABOEUF CEDEX, France Phone: +33-1-60-92-15-50 Fax: +33-1-64-46-10-65

#### Germany

#### Anritsu GmbH

Nemetschek Haus, Konrad-Zuse-Platz 1 81829 München, Germany Phone: +49-89-442308-0 Fax: +49-89-442308-55

#### Italy

#### Anritsu S.p.A.

Via Elio Vittorini 129, 00144 Roma, Italy Phone: +39-6-509-9711 Fax: +39-6-502-2425

#### Sweden

#### Anritsu AB

Borgafjordsgatan 13, 164 40 KISTA, Sweden Phone: +46-8-534-707-00

#### Fax: +46-8-534-707-30 Finland

#### Anritsu AB

Teknobulevardi 3-5, Fl-01530 VANTAA, Finland Phone: +358-20-741-8100

#### Fax: +358-20-741-8111

#### Denmark Anritsu A/S

Kirkebjerg Allé 90, DK-2605 Brøndby, Denmark Phone: +45-72112200

Fax: +45-72112210

#### Spain

#### Anritsu EMEA Ltd.

#### Oficina de Representación en España

Edificio Veganova

Avda de la Vega, n° 1 (edf 8, pl 1, of 8) 28108 ALCOBENDAS - Madrid, Spain Phone: +34-914905761 Fax: +34-914905762

#### United Arab Emirates Anritsu EMEA Ltd. **Dubai Liaison Office**

P O Box 500413 - Dubai Internet City Al Thuraya Building, Tower 1, Suit 701, 7th Floor Dubai, United Arab Emirates Phone: +971-4-3670352 Fax: +971-4-3688460

#### • Singapore Anritsu Pte. Ltd.

60 Alexandra Terrace, #02-08, The Comtech (Lobby A) Singapore 118502 Phone: +65-6282-2400 Fax: +65-6282-2533

Bloom Contact

#### India

#### Anritsu Pte. Ltd.

#### **India Branch Office**

Unit No. S-3, Second Floor, Esteem Red Cross Bhavan, No. 26, Race Course Road, Bangalore 560 001, India Phone: +91-80-32944707 Fax: +91-80-22356648

### • P.R. China (Hong Kong)

#### Anritsu Company Ltd.

Units 4 & 5, 28th Floor, Greenfield Tower, Concordia Plaza, No. 1 Science Museum Road, Tsim Sha Tsui East, Kowloon, Hong Kong Phone: +852-2301-4980 Fax: +852-2301-3545

#### • P.R. China (Beijing)

#### Anritsu Company Ltd. **Beijing Representative Office**

Room 1515, Beijing Fortune Building, No. 5, Dong-San-Huan Bei Road,

Chao-Yang District, Beijing 10004, P.R. China Phone: +86-10-6590-9230 Fax: +86-10-6590-9235

#### Korea

#### Anritsu Corporation, Ltd.

8F Hyunjuk Building, 832-41, Yeoksam Dong, Kangnam-ku, Seoul, 135-080, Korea Phone: +82-2-553-6603 Fax: +82-2-553-6604

#### Australia

Anritsu Pty. Ltd.
Unit 21/270 Ferntree Gully Road, Notting Hill, Victoria 3168, Australia Phone: +61-3-9558-8177 Fax: +61-3-9558-8255

#### • Taiwan

#### Anritsu Company Inc.

7F, No. 316, Sec. 1, Neihu Rd., Taipei 114, Taiwan Phone: +886-2-8751-1816 Fax: +886-2-8751-1817

| r loade comact. |  |  |
|-----------------|--|--|
|                 |  |  |
|                 |  |  |
|                 |  |  |
|                 |  |  |
|                 |  |  |
|                 |  |  |
|                 |  |  |
|                 |  |  |
|                 |  |  |
|                 |  |  |
|                 |  |  |
|                 |  |  |
|                 |  |  |
|                 |  |  |
|                 |  |  |
|                 |  |  |
|                 |  |  |
|                 |  |  |
|                 |  |  |
|                 |  |  |
|                 |  |  |
|                 |  |  |
|                 |  |  |
|                 |  |  |
|                 |  |  |
|                 |  |  |
|                 |  |  |